
SHREWSBURY PUBLIC SCHOOLS

Chapter 70 State Aid Report and Update February 6, 2013



CHAPTER 70: THREE BASIC STEPS

Foundati on Budget

 The Commonwealth's calculation of an "adequate" spending level for a district

Target Local Share

- Based upon a community's "aggregate" property valuation and residents' income.
- Annual increments are calculated to get a community's total required contribution closer to its target.
- The total must be apportioned among the districts to which the community belongs.

Aid

 Makes up the difference between a district's required contribution and its foundation budget.

Source: Department of Elementary and Secondary Education http://finance1.doe.mass.edu/chapter70/chapter14p.pdf

SHREWSBURY'S PRELIMINARY CHAPTER 70 FUNDING FOR FY 2014

• State formula calculates that Shrewsbury does not qualify for any additional aid in FY14 based on financial need.

Need calculation for $\underline{FY14} = \$18.31$ million

Actual state aid in $\underline{FY13} = \$18.75$ million

SHREWSBURY'S PRELIMINARY CHAPTER 70 FUNDING FOR FY 2014

• Even though calculation indicates Shrewsbury should receive less state aid in FY14, the Governor's budget provides for minimum aid of \$25 per pupil.

Actual state aid in $\underline{FY13} = \$18.75$ million

Preliminary state aid in $\underline{FY14} = \$18.89$ million

Difference = \$148,750

WHY DOESN'T SHREWSBURY QUALIFY FOR MORE STATE AID?

- Enrollment increase was minimal (less than 1.0%)
- Adjustments to the Chapter 70 formula do not affect Shrewsbury because current <u>actual</u> aid already exceeds what the preliminary calculation says Shrewsbury <u>should</u> receive

WHY DOESN'T SHREWSBURY QUALIFY FOR MORE STATE AID?

- Updated wealth calculation indicates Shrewsbury's share of an adequate public education should be 75% and the state's share should be 25%.
- State calculation indicates that Shrewsbury's initial required contribution is 9.34% below the target.
- The state's formula will move Shrewsbury's share incrementally towards the target over time.

HOW DOES SHREWSBURY COMPARE TO OTHER COMMUNITIES?

- Out of 351 cities and towns in Massachusetts, 110 are considered to be contributing "below the target" for their local share of education funding, based on property value and income.
- Shrewsbury has the 13th largest shortfall, placing it in the bottom 4% of communities.
- Only one other Assabet Valley Collaborative community has a shortfall (Grafton 4.00%)

RANKING OF COMMUNITIES WITH LARGEST SHORTFALLS

1.	Royalston	35.34
2.	Tolland	24.95
3.	Athol	19.29
4.	Dudley	12.98
5.	Hanson	11.96
6.	East Brookfield	11.78
7.	Upton	11.30
8.	Fall River	10.70
9.	New Bedford	10.02
10	.Mendon	9.98

RANKING OF COMMUNITIES WITH LARGEST SHORTFALLS

11. Spencer	9.78
12. Holyoke	9.38
13. Shrewsbury	9.34
14. Lawrence	9.03
15. West Brookfield	8.73
16. Gardner	8.67
17. Whitman	8.25
18. Northbridge	8.18
19. New Ashford	8.07
20. Weymouth	7.53

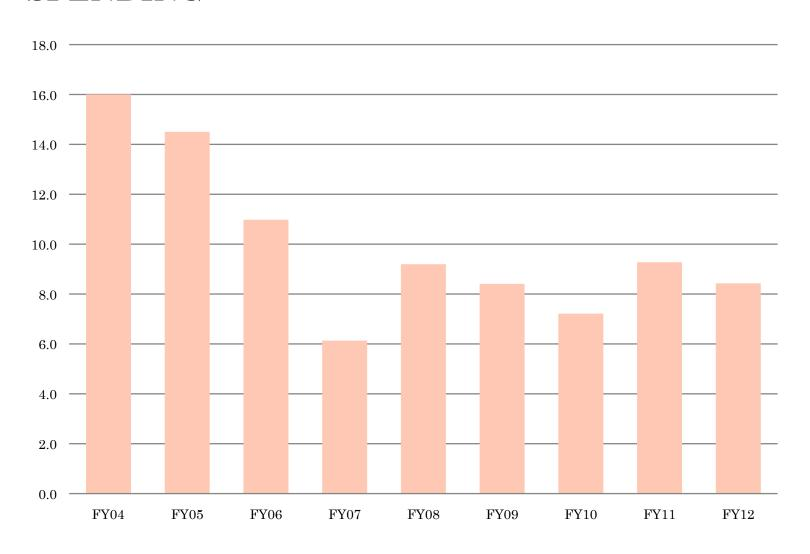
HOW MUCH DOES SHREWSBURY SPEND ABOVE THE MINIMUM REQUIRED BY LAW?

- "Net School Spending" represents the amount of money each community must spend on public education.
- It is equal to the required local contribution plus the amount of Chapter 70 state aid provided, as determined by the state's formula.

HOW MUCH DOES SHREWSBURY SPEND ABOVE THE MINIMUM REQUIRED BY LAW?

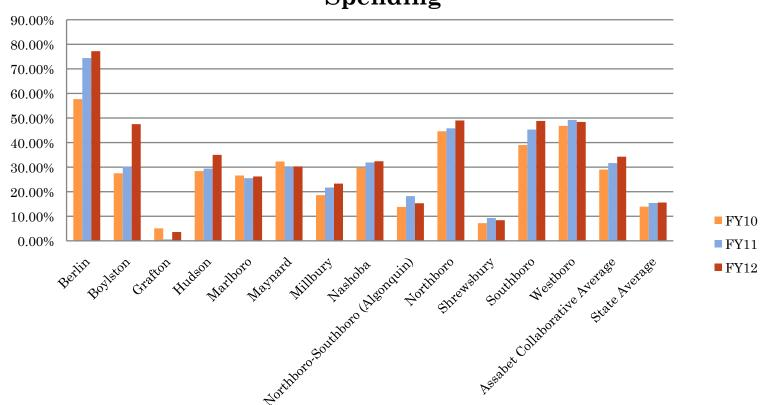
- In FY12, Shrewsbury spent \$4.2 million more than the required Net School Spending on public education, or 8.9%
- Net School Spending includes municipal indirect spending for schools but excludes capital expenditures, transportation, grants and revolving funds.

SHREWSBURY: HISTORY OF PERCENTAGE SPENT ABOVE REQUIRED NET SCHOOL SPENDING



ASSABET VALLEY COLLABORATIVE DISTRICTS: COMPARISON OF PERCENTAGES SPENT ABOVE NET SCHOOL SPENDING

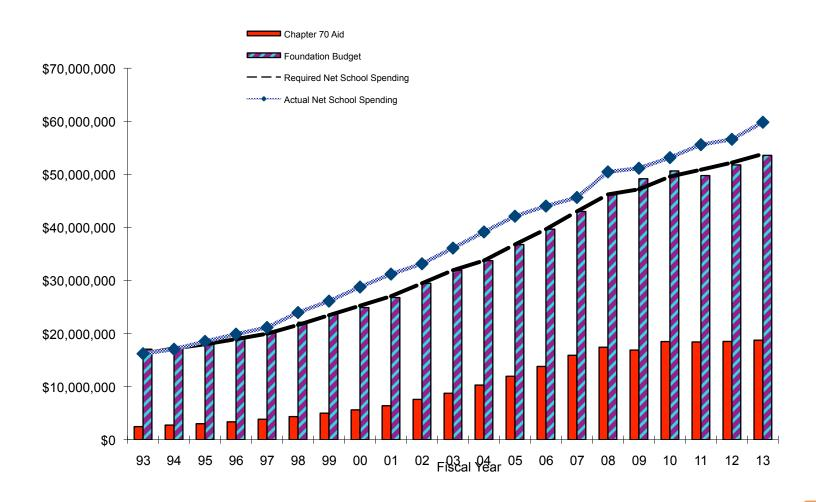
Percent Spent Beyond Required Net School Spending



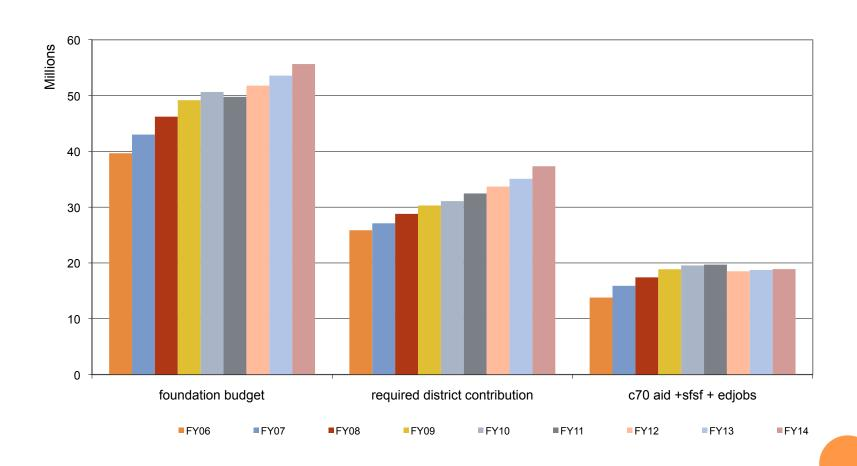
FY12 Net School Spending Comparison

- State Average: 15% Above Requirement
- Assabet Valley Collaborative Average: 34%
 Above Requirement
- Shrewsbury Public Schools: 8% Above Requirement

CHAPTER 70 TRENDS FOR SHREWSBURY



CHAPTER 70 TRENDS FOR SHREWSBURY



SUMMARY

- 1. The state formula only provides "minimum aid" to Shrewsbury (Preliminary amount: \$148,750)
- 2. The state's wealth calculation indicates
 Shrewsbury is in the bottom 4% of all
 communities for its shortfall from the expected
 local contribution
- 3. While Shrewsbury contributes more than the minimum required to education, peer school districts contribute at considerably higher levels above the minimum.