# **School Budgets**

Complicated, confusing, predictable Part 1: funding January 11, 2017 Dale Magee

## Provide insights into School Budgeting

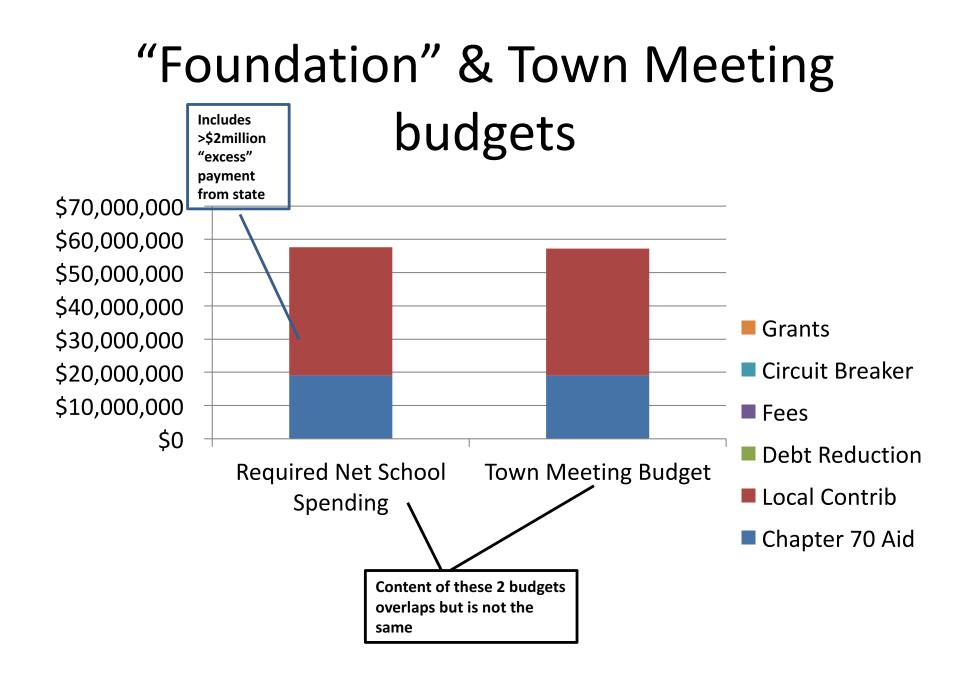
- Look at a few of the budgets & how they relate to each other
- Understand a little more about state aid and what affects it
- Look at funding trends & what to expect on the revenue side

# How much do we spend?

- Several budgets
  - Foundation: used to calculate state aid
    - Aid varies from ~18% to >90% of Foundation Budget
    - Based on town wealth (we are at ~23%, formula calculates ~20%)
  - Town meeting: *portion* of operating budget
  - Overall operational budget
- Total Spend (including buildings)
- Town Budget

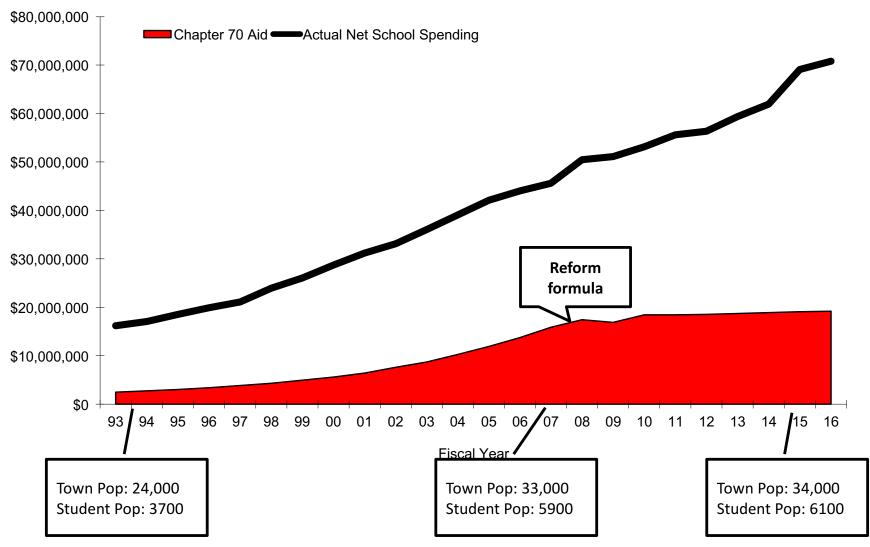
# State Aid (Chapter 70)

- Based on Student Profile
- Based on Community's Wealth (property and income: formula changed in 2007)
  - Community to fund based on income & property of residents, *but* source of town revenues is property tax
- Subject to appropriation...
- Foundation Budget is the calculator for state aid to district for *operational budget*




Sources: DESE; Shrewsbury Schools End of Year report 2015

# State aid for Shrewsbury is not keeping up with inflation- by design



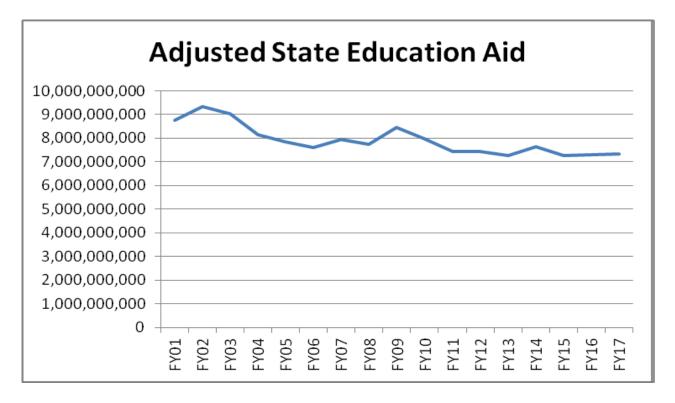
Sources: Town Reports, DESE

#### Similar towns, different tax pressures

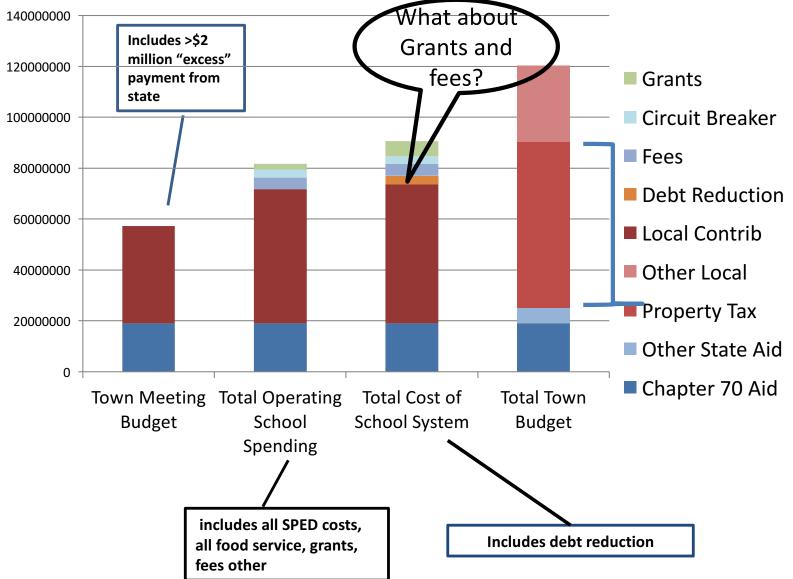


## What can we expect from state aid?

- Intention of state aid is to equitably fund all districts based on the Foundation Formula
- Based on income and property value: we are in the top 1/3 of the state
- State already feels that they are overfunding us by >\$2 million/yr: thus aid has not kept up with inflation



# 4 budgets to think about

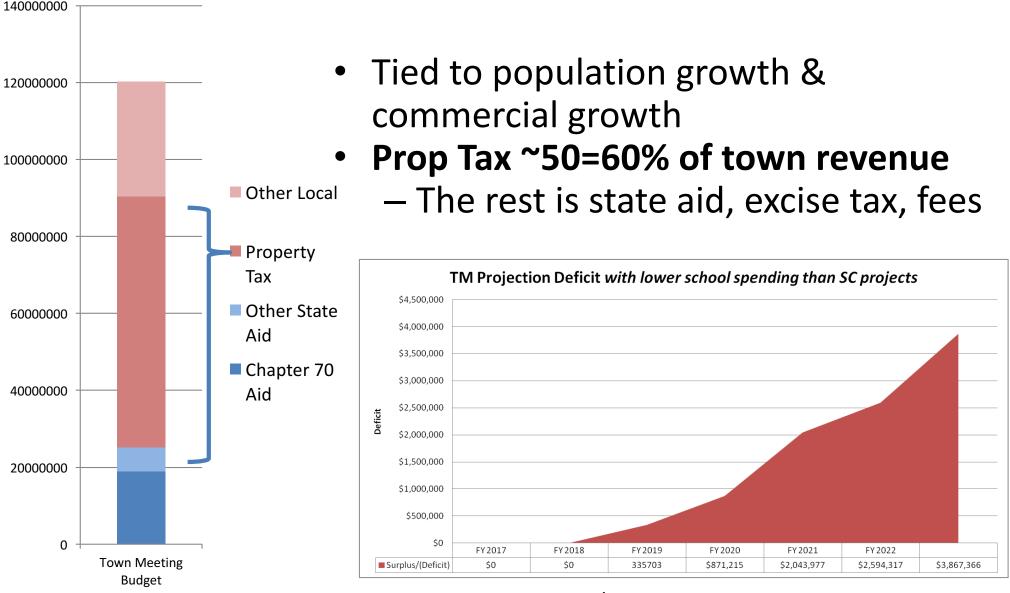


Sources: DESE; Shrewsbury Schools End of Year report 2015, Shrewsbury Budget FY15

Grants & Fees trends from 2008-16

- Total of gov grants mostly tied to SPED and flat at ~\$2 million per year
- Fees have undergone repeated increases, athletic, bus, activity, tuition, etc: revenues have nearly doubled from ~\$3-\$5 million/yr
- School Lunch: essentially self paying, not external revenue source

#### What about Property Tax & Prop 2 1/2?



Sources: TM out year projection Figure 18 1/2016, Town Budget FY15

# Main Revenue Points

- Base State aid has been flat for a decade and cannot be expected to increase
- Grants have been flat for the past decade
- Fee Revenues have nearly doubled in the decade, but even a 10% increase would only yield ~\$500,000
- Nearly all Inflationary pressure shifts to the town appropriated budget
- Growth in property tax revenues limited