
State Testing Report

Shrewsbury Public Schools December 7, 2016

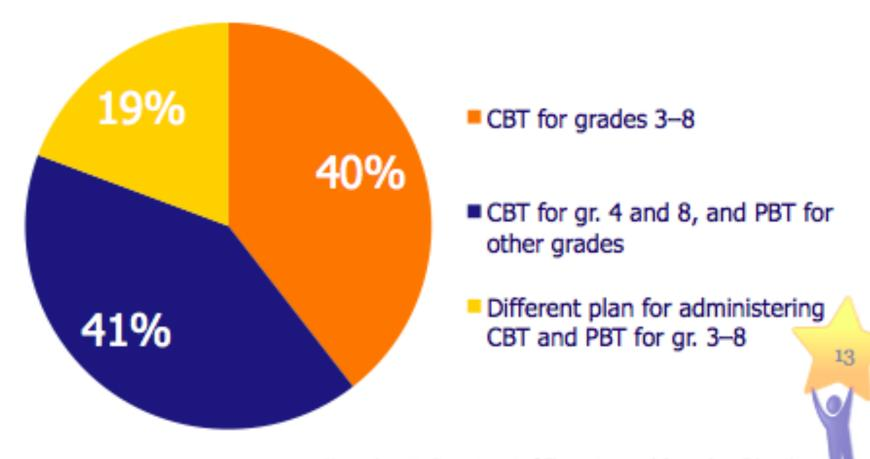


State Testing is in Transition

PARCC, MCAS, and MCAS 2.0

- Across the state 72% of districts took PARCC, 28% took MCAS
- No state averages for PARCC data
- No item analysis for PARCC
- 66% of MCAS 2.0 2016 questions will come from PARCC

Testing mode decisions for school districts – ELA/math MCAS tests * 352 of 405 districts responding



Massachusetts Department of Elementary and Secondary Education

Comparing Performance Levels

PARCC Levels

- Level 5
- Level 4
- Level 3
- Level 2
- Level 1

MCAS Levels

- Advanced
- Proficient
- Needs Improvement
- Warning

Shrewsbury Spring 2016 State Testing

| | | | | | | | $\overline{}$ |
|--|------------|------------|------------|------------|------------|------------|---------------|
| | Grade 3 | Grade 4 | Grade 5 | Grade 6 | Grade 7 | Grade 8 | Grade 9/10 |
| English Language Arts/Reading - PARCC | | | | | | | |
| English Language Arts/Reading - MCAS | | | | | | | |
| Mathematics - PARCC | | | | | | | |
| Mathematics - MCAS | | | | | | | |
| Science and Technology - MCAS | | | | | | | |

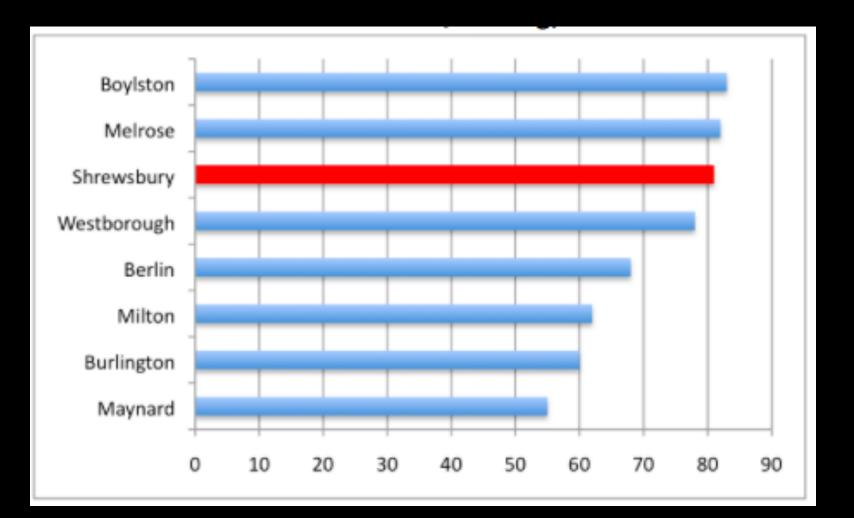
PARCC RESULTS

English Language Arts

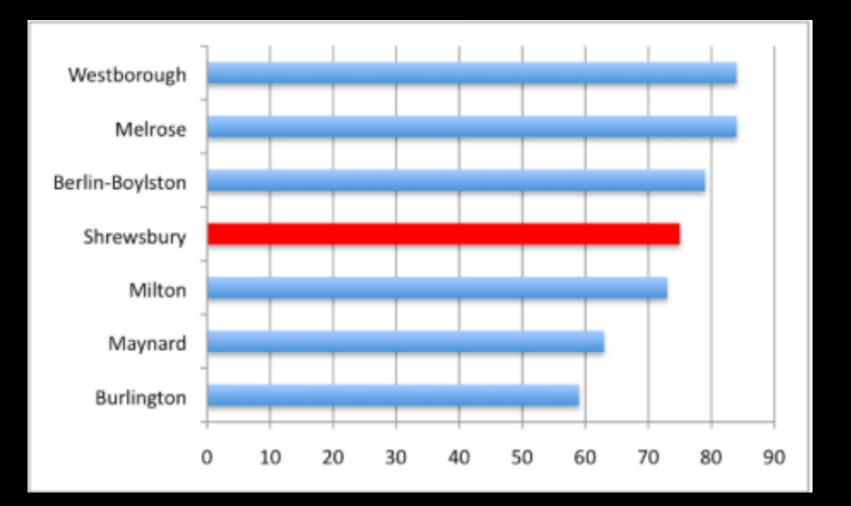
% Students Scoring Level 4 and Level 5 in PARCC ELA

| Grade and Subject | Gr 3 ELA % Level 4/5. | Gr 4 ELA % Level 4/5. | Gr 5 ELA % Level 4/5. | Gr 6 ELA % Level 4/5. | Gr 7 ELA % Level 4/5. | Gr 8 ELA % Level 4/5. |
|-----------------------------------|--------------------------|--------------------------|--------------------------|--------------------------|--------------------------|--------------------------|
| Shrewsbury % Level 4/5 2015 | 80 | 86 | 75 | 78 | 80 | 79 |
| Shrewsbury % Level 4/5 2016 | 81 | 80 | 79 | 75 | 78 | 77 |

Highest Level 4 and 5 - Grade 3



Lowest Level 4 and 5 - Grade 6



Grade 5 ELA Released Item

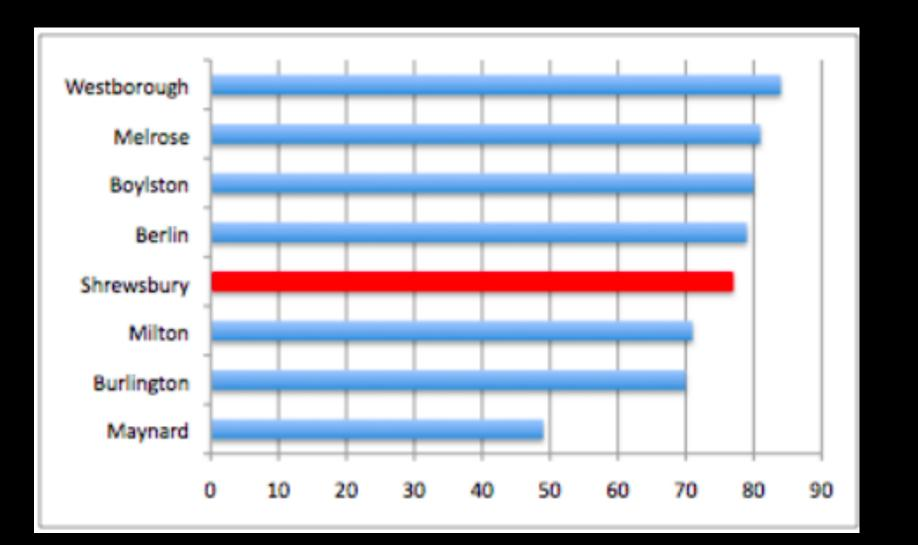
Today you will research the Peace Corps. You will read the article "The Peace Corps Journey." Then you will read the speech "Remarks of Senator John F. Kennedy" and view the video A Call to Peace. As you review these sources, you will gather information and answer questions about the Peace Corps so you can write an essay.

Mathematics

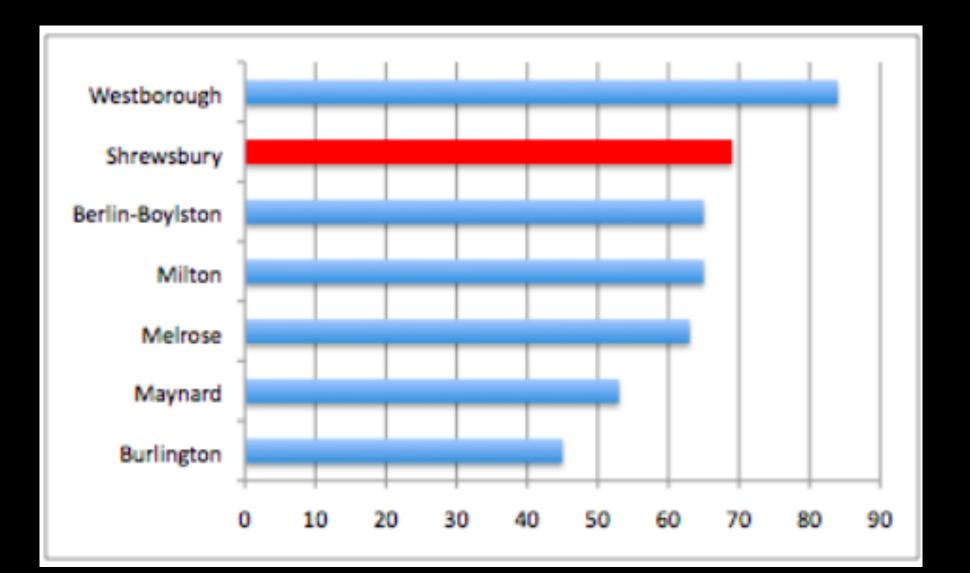
% Students Scoring Level 4 and Level 5 in PARCC Mathematics

| Grade and Subject | Gr 3 Math % Level 4/5. | Gr 4 Math % Level 4/5. | Gr 5 Math % Level 4/5. | Gr 6 Math % Level 4/5. | Gr 7 Math % Level 4/5. | Gr 8 Math % Level 4/5. |
|-----------------------------------|---------------------------|---------------------------|---------------------------|---------------------------|---------------------------|---------------------------|
| Shrewsbury % Level 4/5 2015 | 77 | 80 | 72 | 69 | 62 | 69 |
| Shrewsbury % Level 4/5 2016 | 86 | 78 | 76 | 69 | 63 | 72 |

Highest Level 4 and 5 - Grade 3



Lowest Level 4 and 5 - Grade 6




Grade 8 Math Released Item

A family purchased tickets to a museum and spent a total of \$38.00. The family purchased 4 tickets. There was a \$1.50 processing fee for each ticket. Write and solve an equation that can be used to find *x*, the cost of one ticket to the museum. Show your work or explain your answer.

Enter your equation, your answer, and your work or explanation in the space provided.

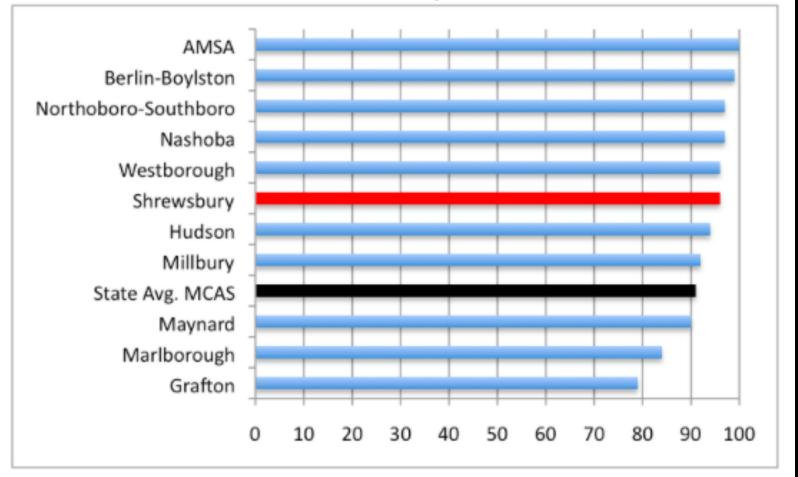




MCAS RESULTS

Grade 10 - ELA

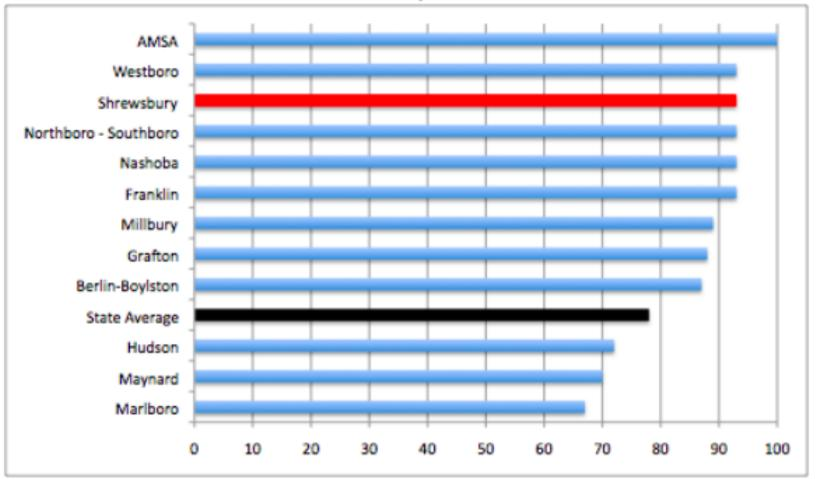
Grade 10 % Advanced & Proficient Comparisons – ELA



2015: 97% advanced/proficient 2016: 96% advanced/proficient

Grade 10 - Mathematics

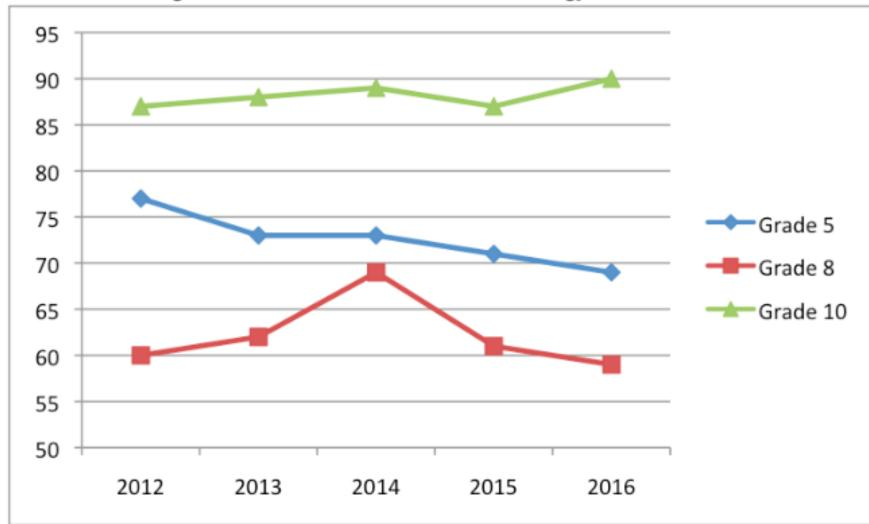
Grade 10 % Advanced & Proficient Comparison - Math 2016



2015: 91% advanced/proficient2016: 92% advanced/proficient

Science 3, 5 and 8

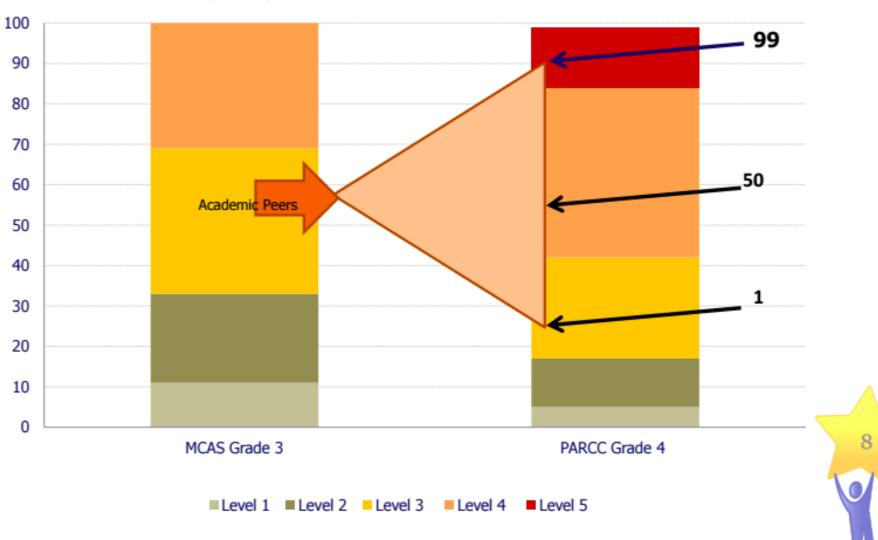
% Students scoring Advanced/Proficient Science & Technology 2012-2016



GROWTH SCORES

2015 PARCC Transitional Student Growth Percentiles

2014 MCAS



Representative sample

Massachusetts Department of Elementary and Secondary Education

| | Gro Perc | Trans. Student Growth Percentile (SGP) | | |
|-------------------|-------------|---|--|--|
| Grade and Subject | # | Median | | |
| GRADE 3 ELA/L | | | | |
| GRADE 3 Math | | | | |
| GRADE 4 ELA/L | 441 | 53.0 | | |
| GRADE 4 Math | 440 | 59.0 | | |
| GRADE 5 ELA/L | 429 | 46.0 | | |
| GRADE 5 Math | 429 | 41.0 | | |
| GRADE 6 ELA/L | 465 | 46.0 | | |
| GRADE 6 Math | 465 | 38.0 | | |
| GRADE 7 ELA/L | 448 | 34.0 | | |
| GRADE 7 Math | 452 | 38.0 | | |
| GRADE 8 ELA/L | 511 | 45.0 | | |
| GRADE 8 Math | 511 | 50.0 | | |
| GRADES 3-8 ELA/L | 2,294 | 45.0 | | |
| GRADES 3-8 MATH | 2,297 | 45.0 | | |

ACCOUNTABILITY

| | ,, |
|------------------------|-------------------------------------|
| School | Accountability and Assistance Level |
| Calvin Coolidge | 1 |
| Floral Street School | 1 |
| Walter J Patton | 1 |
| Spring Street | 1 |
| Sherwood Middle School | 2 |
| Oak Middle School | 2 |
| Shrewsbury Sr High | 2 |
| Beal School | N/A |
| Parker Road Preschool | N/A |
| | |


WHAT'S NEXT?

Spring 2017 Testing

- MCAS 2.0
 - Grade 3 paper-based testing
 - Grades 4-8 on-line testing
 - MCAS Grade 10 ELA and Math
 - MCAS Science (old standards)
- Test is untimed
- Additional keyboards and IT support needed

Further Out

- 18-19 assess new science standards/on-line testing
- Legacy 10th grade MCAS extended to class of 2020
- Actionable data



State Testing is in Transition