

Shrewsbury Public Schools



2019 Enrollment & Class Size Data

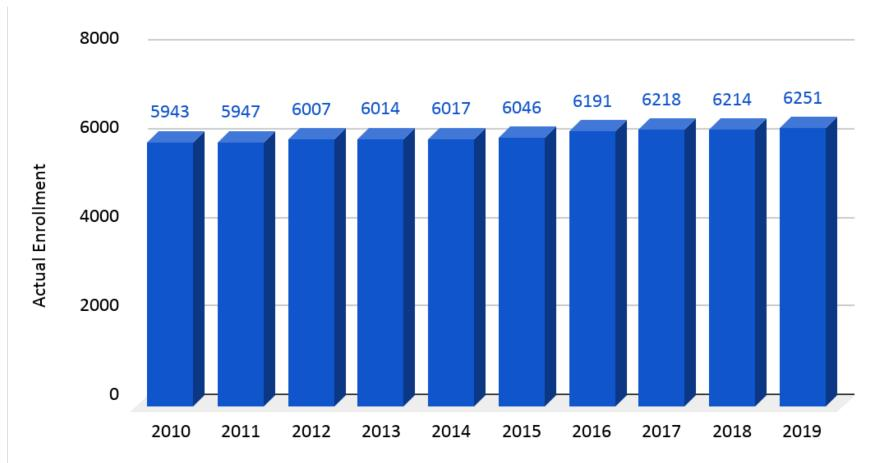
Key Enrollment Data Points



- Student enrollment Preschool Grade 12 = 6,251
 (37 more than last year)
- Grades Preschool 4 = 2,372
 (41 fewer than last year: -23 preschool, -18 K-4)
- Grades 5 8 = **1,987** (23 more than last year)
- Grades 9 12 = 1,892 (55 more than last year)

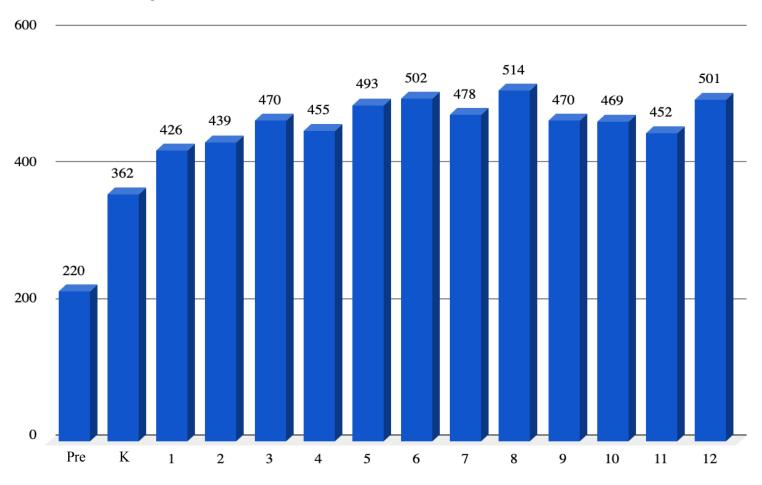
Enrollment History Preschool - Grade 12





2019 Enrollment by Grade Level

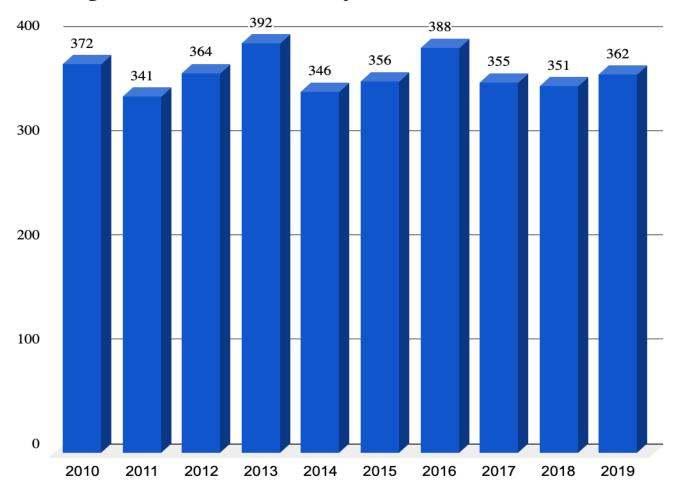
Enrollment By Grade



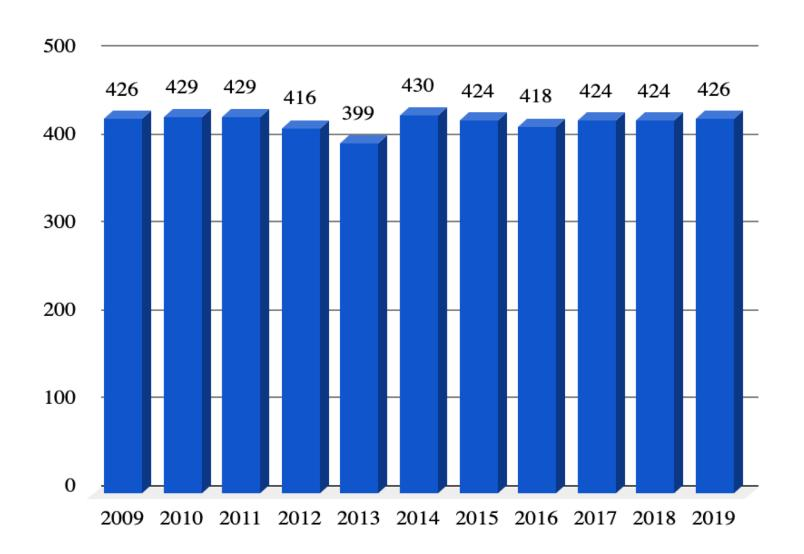
Kindergarten Enrollment History



Kindergarten Enrollment History

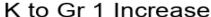


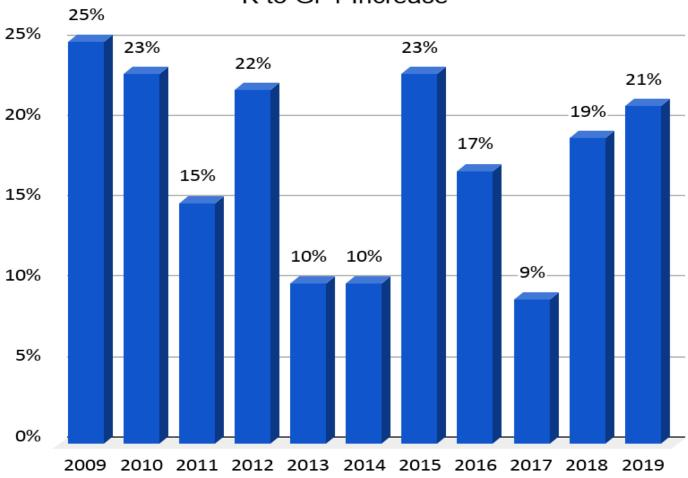
Grade 1 Enrollment History



Increase from Kindergarten to Grade 1

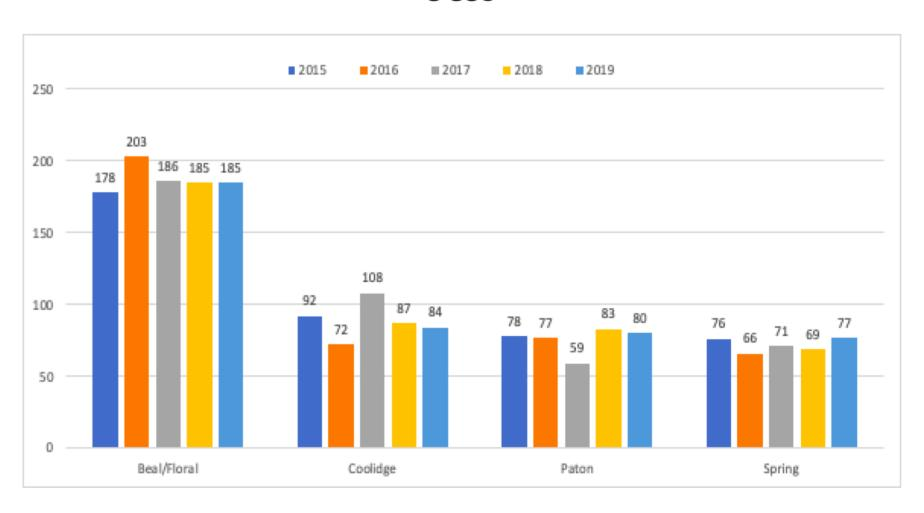






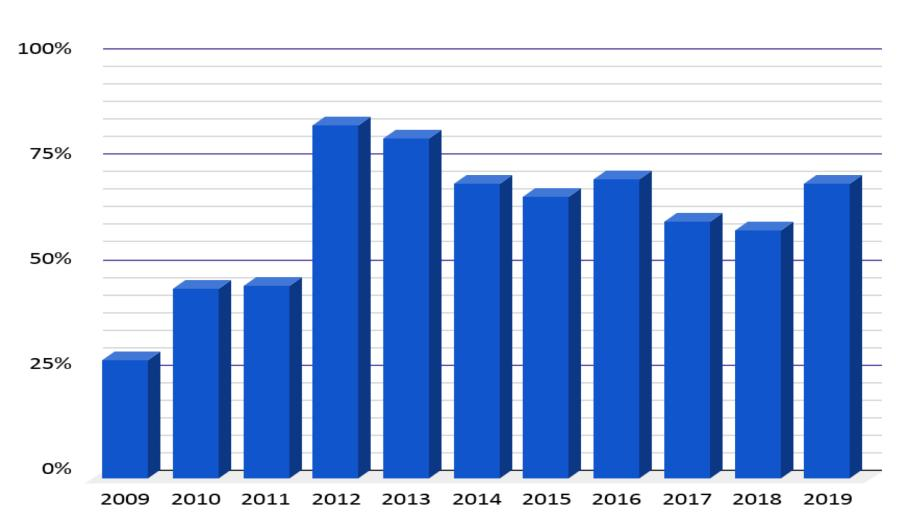
Grade 1 Enrollment History by School





Kindergarten: Percentage of Full Day Students

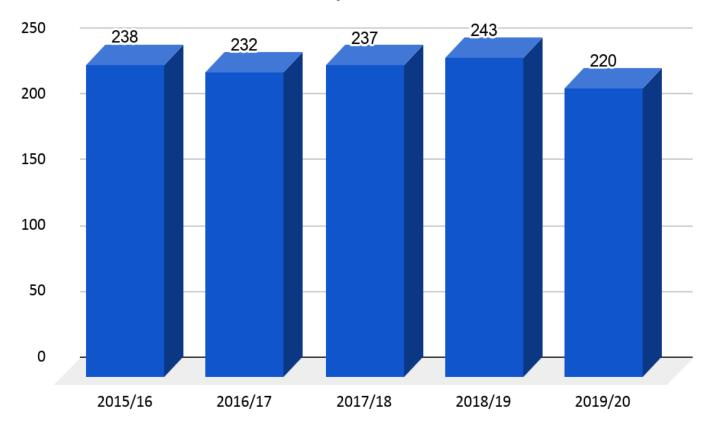




Preschool Enrollment History



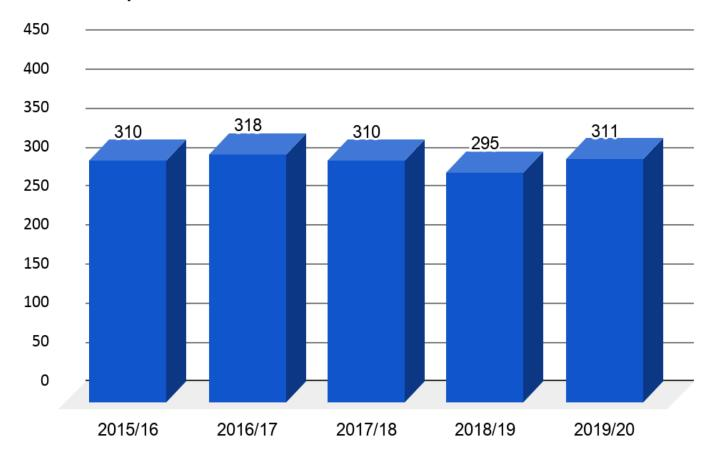
Preschool Enrollment History



Beal Enrollment History



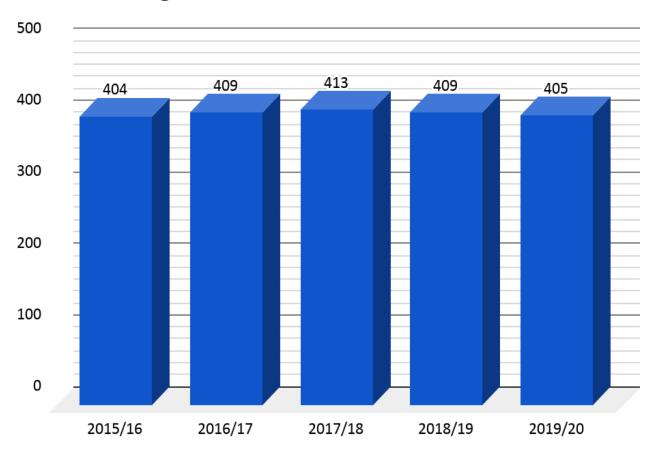
Beal Early Childhood Center



Coolidge Enrollment History



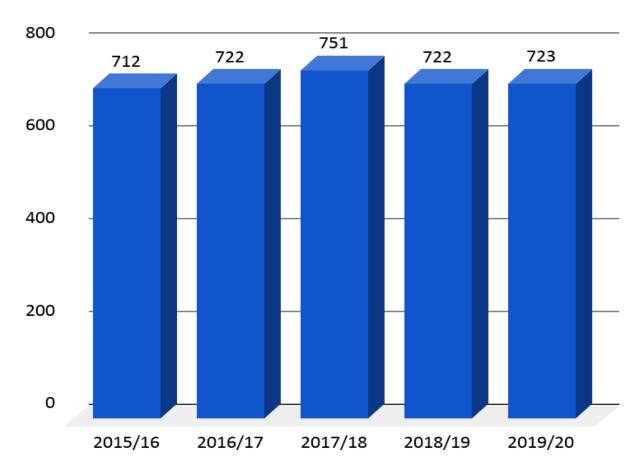
Calvin Coolidge School



Floral Street Enrollment History



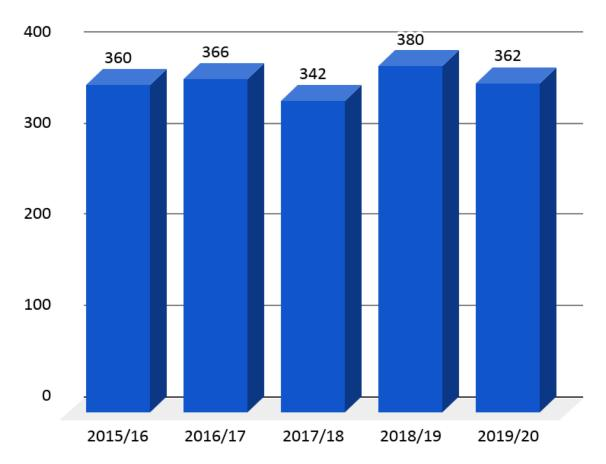
Floral St School



Paton Enrollment History



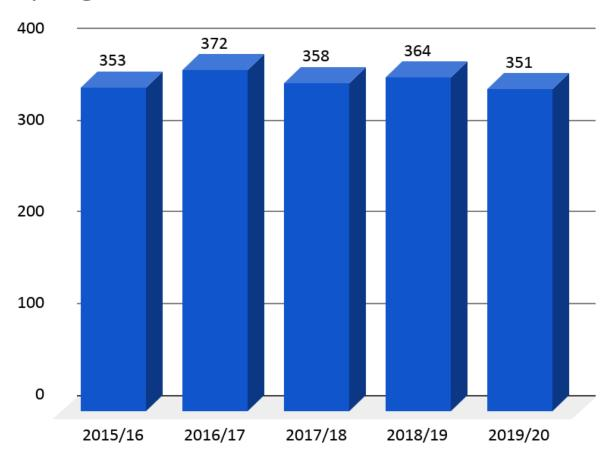
Walter J Paton School



Spring Street Enrollment History



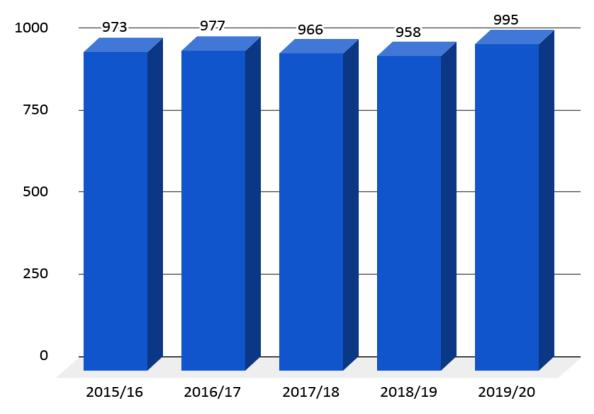
Spring St School



Sherwood Enrollment History



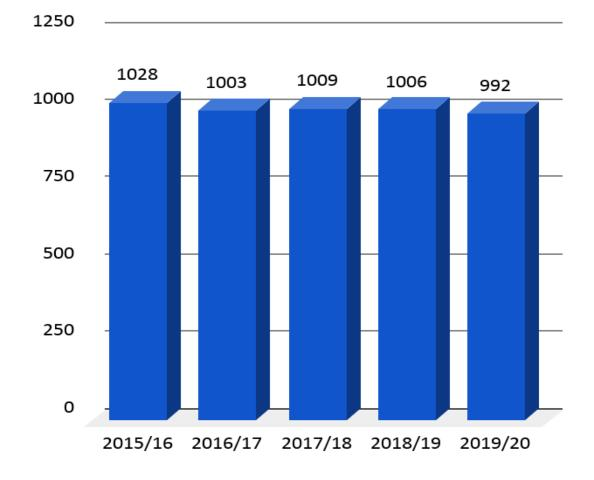
Sherwood Middle School



Oak Enrollment History



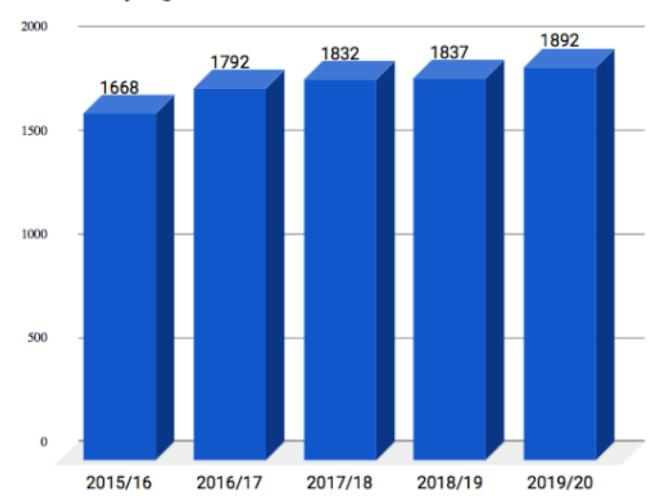
Oak Middle School



SHS Enrollment History



Shrewsbury High School

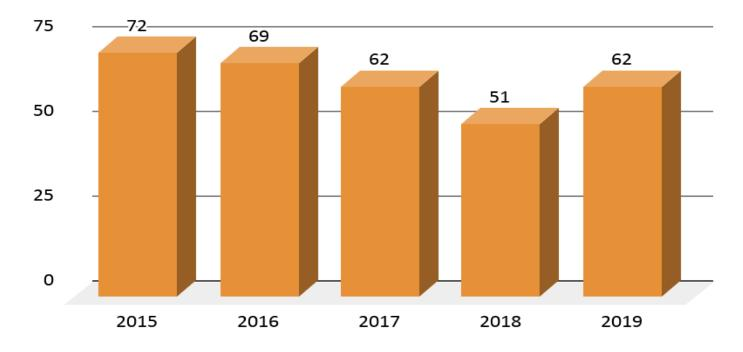


Special Education / Out-of-District Placement



Special Ed / Out of District Placement

100

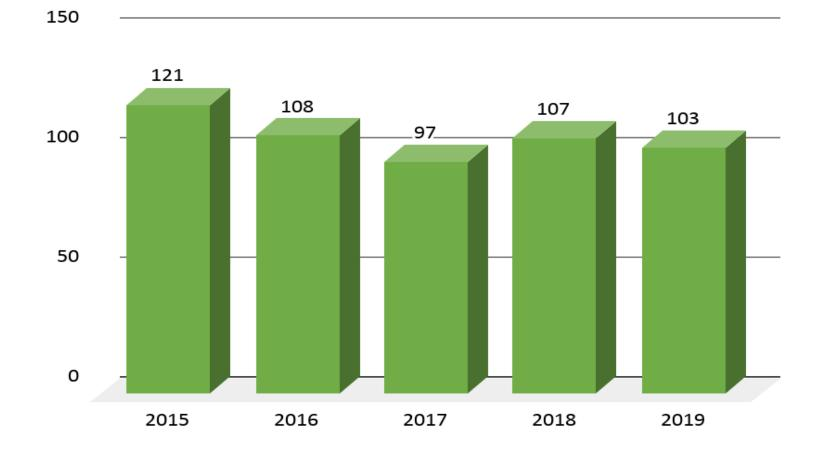


(55 in day programs, 7 in residential programs)

Vocational Technical School Enrollment



Vocational Technical School Enrollment



School Committee Class Size Guidelines



- Kindergarten: 17 19 students
 - Overenrolled = 22 or more
- Grades 1 & 2: 20 22 students
 - Overenrolled = 25 or more
- Grades 3 8: 22-24 students
 - Overenrolled = 27 or more
- Grades 9 12: 18-20 students

(not including large classes in music and PE)

• Overenrolled = 27 or more (24 for science labs)

Class Size History: Kindergarten



Kindergarten Average Class Size (School Committee Guidelines 17-19)

*Yellow highlighted sections exceed guidelines by 1 or 2 *Red highlighted sections overenrolled by 3 or more									
	Beal	Coolidge	Paton	Spring					
2010	21	21	N/A	19					
2011	19	19	N/A	18					
2012	20	19	N/A	21					
2013	19	20	N/A	20					
2014	19	20	20	20					
2015	20	20	21	20					
2016	19	20	20	20					
2017	18	20	20	20					
2018	16	22	22	21					
2019	20	20	20	21					
Avg.	19	20	21	20					

Class Size History: Elementary

Elementary Class Size History (Grades 1-4)

*Yellow highlighted sections exceed guidelines by 1 or 2 *Red highlighted sections overenrolled by 3 or more

B=Beal; C=Coolidge; F=Floral P=Paton; S=Spring																	
Grade 1				Grade 2			Grade 3			Grade 4							
	(SC 20-22)				(SC 20-22)			(SC 22-24)				(SC 22-24)					
	В	С	F	Р	S	С	F	Р	S	С	F	Р	S	С	F	Р	S
2010	21	20	23	22	21	21	22	21	20	24	24	26	24	21	23	23	22
2011	22	17	22	21	20	22	24	23	22	21	23	22	21	25	24	26	25
2012	N/A	20	23	20	25	25	22	21	21	22	25	23	23	29	29	28	29
2013	N/A	19	20	19	22	26	30	21	28	27	25	29	21	24	25	24	24
2014	21	22	22	21	22	22	21	20	19	19	24	22	20	22	22	24	22
2015	19	23	21	20	19	21	22	23	22	22	21	20	21	19	24	23	22
2016	23	18	22	19	22	23	21	23	22	23	23	23	24	24	24	22	22
2017	18	22	22	20	18	18	24	20	19	24	24	22	25	24	24	24	25
2018	18	22	22	21	23	22	22	22	18	25	24	22	19	19	22	24	26
2019	22	22	24	20	19	23	20	23	19	23	23	22	26	18	24	22	20
AVG	21	21	22	20	21	22	23	22	21	23	24	23	22	23	24	24	24

Class Size History: Middle Level



Middle School Average Class Sizes

(School Committee Guidelines Gr. 5-8 = 22-24)

*Yellow highlighted sections exceed guidelines by 1 or 2 *Red highlighted sections overenrolled by 3 or more									
	Grade 5	Grade 6	Grade 7	Grade 8					
2010	26	26	24	27					
2011	27	26	26	25					
2012	29	29	30	29					
2013	29	29	31	29					
2014	24	23	26	24					
2015	24	25	23	27					
2016	24	25	26	25					
2017	23	25	25	26					
2018	25	23	26	25					
2019	25	25	24	26					
Avg.	26	26	26	26					



Questions?